ALL In One Solar Street Lights

Product Features

- The radiator is 6063 aluminum, which adopts thick anti-corrosion paint treatment;
- No addional wiring is required, saving costs; multiple mounting brackets can be tube mounted, arm mounted, etc.;
- Direct luminous design, high light transmission PC protective cover, light transmiance of more than 90%, high light efficiency;
- MPPT controller, effecve sunshine for 6 hours, lasting 3-7 rainy days, The human body sensor + light control output can be set as required;
- Genuine imported chip lamp beads, high light efficiency, low light atienuation, high energy saving efficiency;
- High thermal conducvity aluminum substrate and radiator, low temperature rise, good heat dissipaon of the whole lamp, and more guaranteed life;
- 3 years warranty guarantee, lifetime cost and price maintenance.





E RoHs

IP65



6 Reasons To Choose Us



Professional Lighting superb technology, stable quality.



Technical research Professional research team, integrating design and production



Quality assurance

The item meet International quality and environmental cetification.



2

Much Longer Warranty

The w hole fixture with 3 years warranty.



Top quality heat sink Excellent heat dissipa tion withstable performance , No fadingand much longer life time.



Novel design

The design of the lamp body is novel and elegant.On the basis of maintaining the technology, the beauty of the lamp body is increased.

LKseries









IP65





APPLICATION

High-quality professional LED production

Focus on lighting engineering construction, lamps can be used for a variety of occasions professional lighting technology to provide customers with high-quality lighting production services.









Scope of application: main roads, road lighting in industrial parks, highways, viaducts,Urban street, country road, sidewalk and other road lighting.

PRODUCT DETAILS





Monocrystalline solar panel

Imported Mono solar panles.the panel chip is closely covered, the light charging

PRODUCT DETAILS



Aluminum display

The radiator is 6063 aluminum, which adopts thick anti-corrosion paint treatment.

Light source chip

Using LUMILEDS (Lumileds) SMD 3030, with high thermal conductivity, low lightatten uation, The light color is pure,the finger is high, and there isno ghosting. The light efficiency isup to 170Lm / w.

PRODUCT DETAILS

lithium battery

Lithium LifePO4 battery 12.8V, large capacity, full chage only need 6 hours bright sunshine. can support 3-7 rainy days. Overcharge protection, over discharge protection, temperature control protection.

PC protective cover

Direct light design, high light transmissionPC protective cover, light transmittance of more than 90%, high light efficiency.



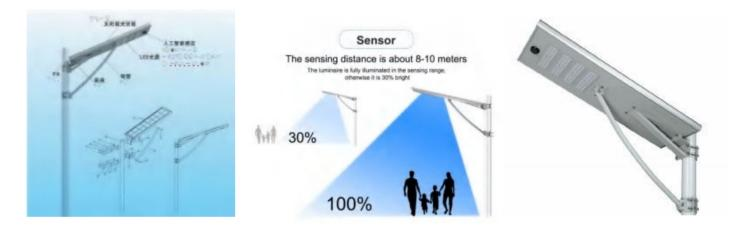
| Product model | SED-LK-60W | SED-LK-80W | SED-LK-100W | SED-LK-120W |
|------------------|---|-----------------------------------|----------------------------------|--------------------------------------|
| Power | 60W | 80W | 100W | 120W |
| Dimension | L1220*W528*H50mm | L1300*W528*H50mm | L1340*W528*H50mm | L1620*W528*H60mm |
| Battery | Lithium LiFePO4 battery 12.8V,36AH | Lithium LiFePO battery 12.8V,42AH | Lithium LiFePO4 battery 24V,30AH | Lithium LifePO4 battery 24V,42AH |
| LED QTY | 120pcs SMD3030 Lumileds | 150pcs SMD3030 Lumileds | 150pcs SMD3030 Lumileds | 180pcs SMD3030 Lumileds |
| Material | 6063 aluminum+PC cover | | | |
| ССТ | 3000K,4000K,5000K | | | |
| LED | Original Lumileds SMD3030 | | | |
| Light effect | 170lm/w | | | |
| Controller | MPPT controller, up to 95% efficiency | | | |
| Way to control | Dusk to dawn +Time controll + motion sensor , Auto on/off | | | |
| PWM charging | Effective sunshine for 6 hours, lasting 3-7 rainy days | | | |
| Discharge time | Half power 40H, full power 20H | | | |
| Anti-surge level | >4KV | | | |
| Temperature | -30°C-+55℃ | | | |
| Life time | >50 ,000Hours | | | |
| IP grade | IP65 | | | |
| Certificate | CE、ROHS | | | |
| Warranty | 3 years | | | |
| Package | 1250*568*135/1PC G.W.: 18KG | 1360*568*135mm/1PC G.W.: 22KG | 1360*568*135mm/1PC G.W.: 25KG | 1680*598*130mm/1PC G . W .:28.5KG |

★ Safety instructions

- 1. Repairs, Adjustments, or Maintenance should be accomplished only by trained orauthorized personnel;
- 2. Before installation, please select the direction of the light source according to the road body and the position of the light source to meet the maximum irradiation area of the road;
- 3. The solar lamps should be avoided close to the heat source, so as notto affect the life of the lamps;
- 4. LED luminaire must be installed in a safety location, no fire, no smoke.

★ Installation instructions

- 1. Working environment temperature-25 $\,^\circ\!\mathrm{C}$ -+65 $\,^\circ\!\mathrm{C}$;
- 2. The installation of solarstreet lights should be carried out in sunny days, because it cannot be quickly charged after installation in rainydays, and discharge is carried out at night, which affects the use effect;
- 3. In order to improve the battery life and the number of charging and discharging, engineer suggests the lamp should not be working on the first day after installation;
- 4. The angle of the battery board should be adjusted to the most suitable place. Generally, a 45° angle is recommended. The installation needs to avoid the shadow of obstacles such as houses, trees, etc., which will reduce the power generation efficiency of the solarpanel and shorten its working time.



★ Installation guides

- Choose the best lighting position and arrange the light poles. The light poles should be iron or steel poles with a height of 6-8m, adiameter of 50-90mm, and a wall thickness of ≥2.0mm. Regularly clean the lamp housing and the radiator dust to maintain good heatdisspation;
- 2. Turn on the waterproof switch of the lamp, it will charge during the day and turn on automatically at nightr;
- 3. Put the lamp into the pole, use special tools to fasten the anti-theft screw, and make sure the lamp is stable.

★ Warranty & After-sales service

- 1. This item with ful warranty 3 years, under normal conditions of use, quality assurance is based on the correct storage, installation, use and maintenance of the product;
- 2. Product damage caused by improper installation and use and violation of product operating procedures is not coveredby the warranty;
- 3. For quality problems during the warranty period, our company will fix, replace (parts) or replace new products, Materials and labor costs will be appropriately charged beyond the warranty period.